

Initial Scleral Contact Lens Wearing Experience

Katherine M. Bickle OD MS FAAO¹, Lisa A. Jones-Jordan PhD FAAO¹, Jamie Kuhn OD FAAO², Carolina Kunnen Boptom PhD³, Justin T. Kwan OD FAAO⁴, Anitak Ticak OD MS FAAO³, Jessica Mathew OD PhD FAAO⁵, Andrew D. PuckerOD PhD FAAO⁶

¹The Ohio State University College of Optometry, ²Kokopelli Eye Institute, ³University of Houston College of Optometry, ⁴Professional Eye Care Center, ⁵Alcon, ⁶University of Alabama at Birmingham School of Optometry

INTRODUCTION

- Scleral lenses (SL) are the fastest growing specialty contact lens modality.1
- SL are frequently prescribed to patients with corneal irregularity, dry eye, and those with relatively normal refractive errors.²
- The process of SL insertion and removal is unique compared to other contact lens modalities as it involves the use of non-preserved saline and other devices.
- The initial adaptation and wearing experience of patients fit in SL is not well understood.
- The purpose of this study was to develop a better understanding of a patient's initial SL wearing experience and to gain insight into SL adaptation and ease of lens use.

METHODS

- Patients who have worn SL for two years or less were invited to complete a web-based questionnaire (Qualtrics), which asked them to recall their initial experience with:

 - Ease of SL insertion and removal
 - Preferred insertion method
- Descriptive statistics were determined with Microsoft Fycol

Excel				
Table 1. Subject Demographics				
Age (years)	49.9 ± 11.7			
Male	45.5%			
Ethnicity: Non-hispanic	86.7%			
Race				
American Indian or Alaskan Native	0.0%			
Asian	4.6%			
Native Hawaiian or Pacific Islander	0.0%			
Black or African American	4.6%			
White	81.8%			
More than one race	9.1%			

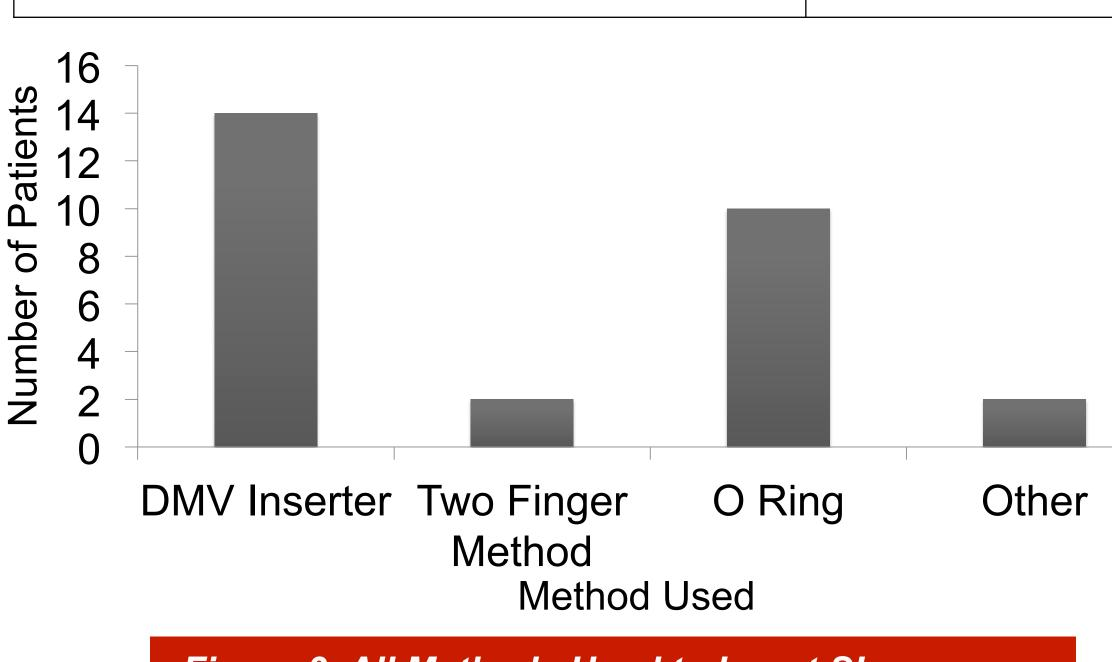


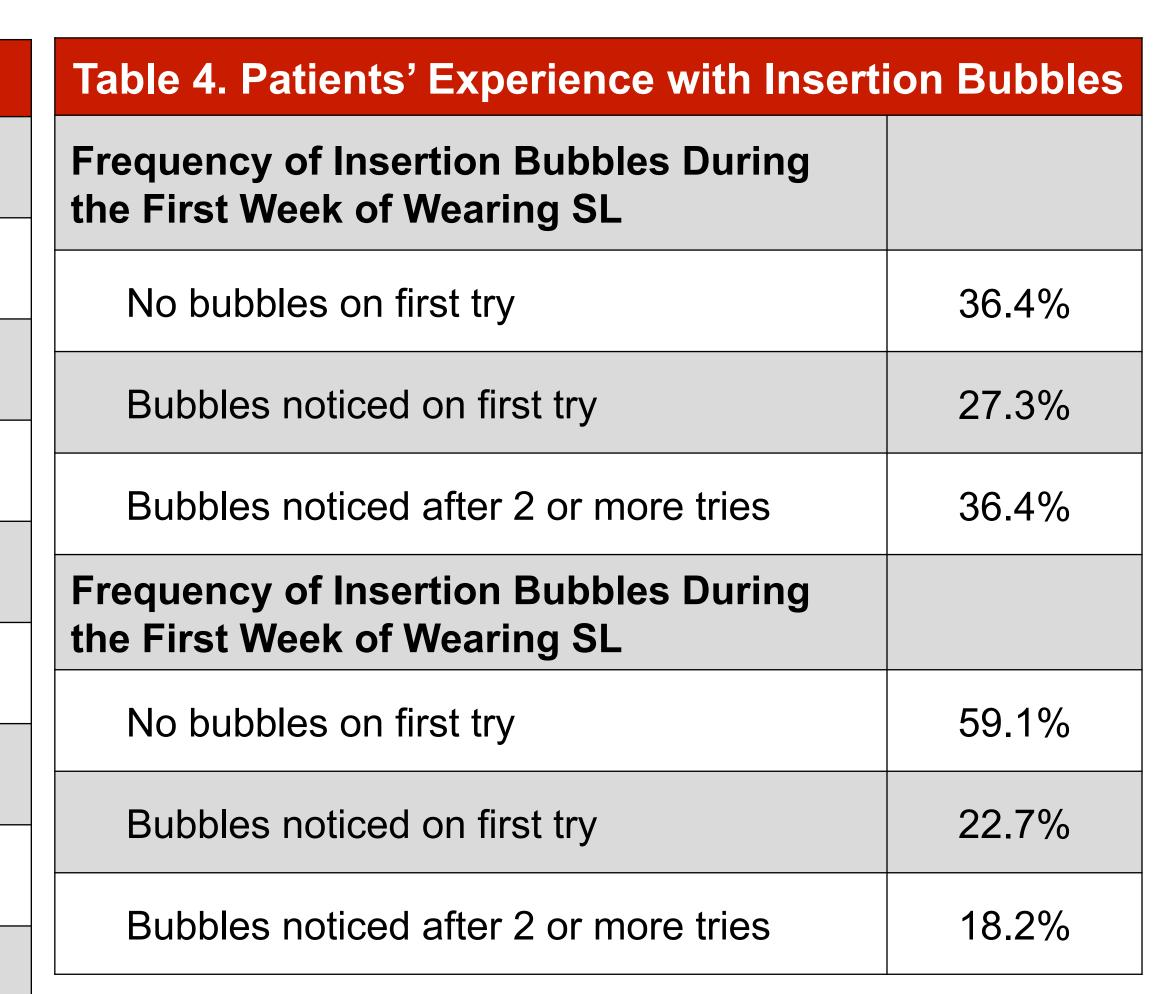
Figure 3. All Methods Used to Insert SL (Subjects could choose more than one method)

RESULTS

- 22 patients met the criteria for the study and completed the questionnaire
- 81.8% of patients were able to wear their SL for >8 hours/day

Table 2. First Impression of SL		
No hesitation to try SL	72.7%	
Some hesitation to try SL	27.3%	
A lot of hesitation to try SL	0.0%	

Table 3. Patients' Experience with Learning How to Use SL		atients (
Number of Visits Required to Learn How to Use SL		; (
One	63.6%	
Two	27.3%	
Three	4.6%	
Four	4.6%	
Ease of Learning How To Use SL		
Easy to Learn	68.2%	
Some Trouble	31.8%	
A Lot of Trouble	0.0%	



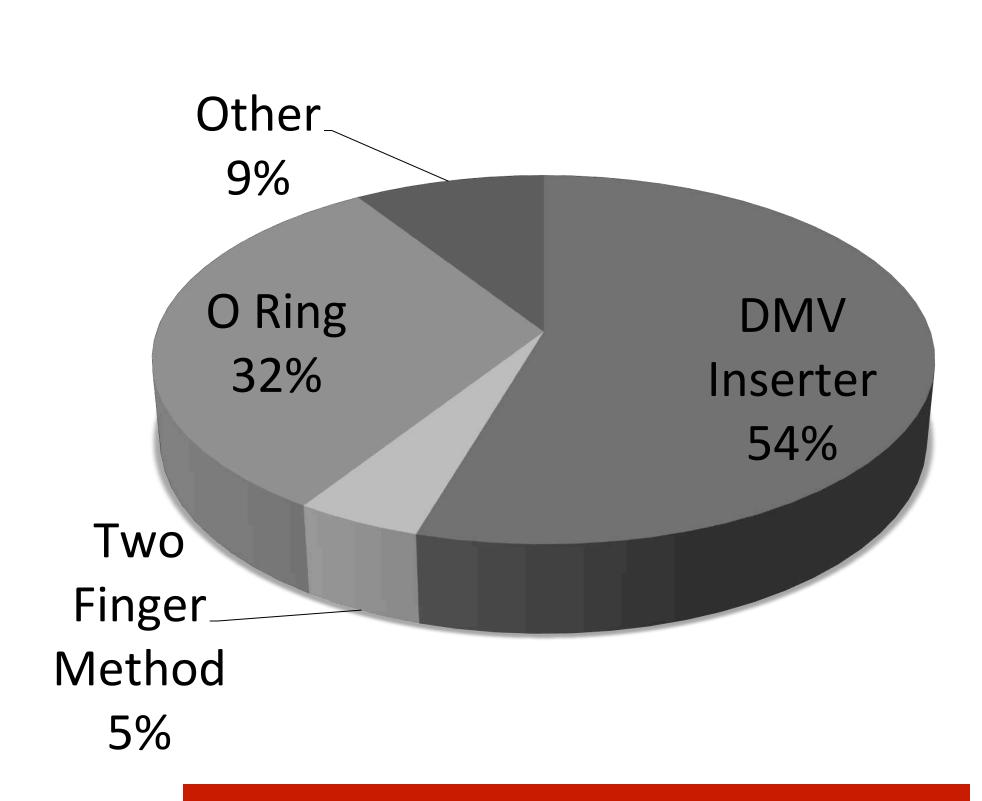
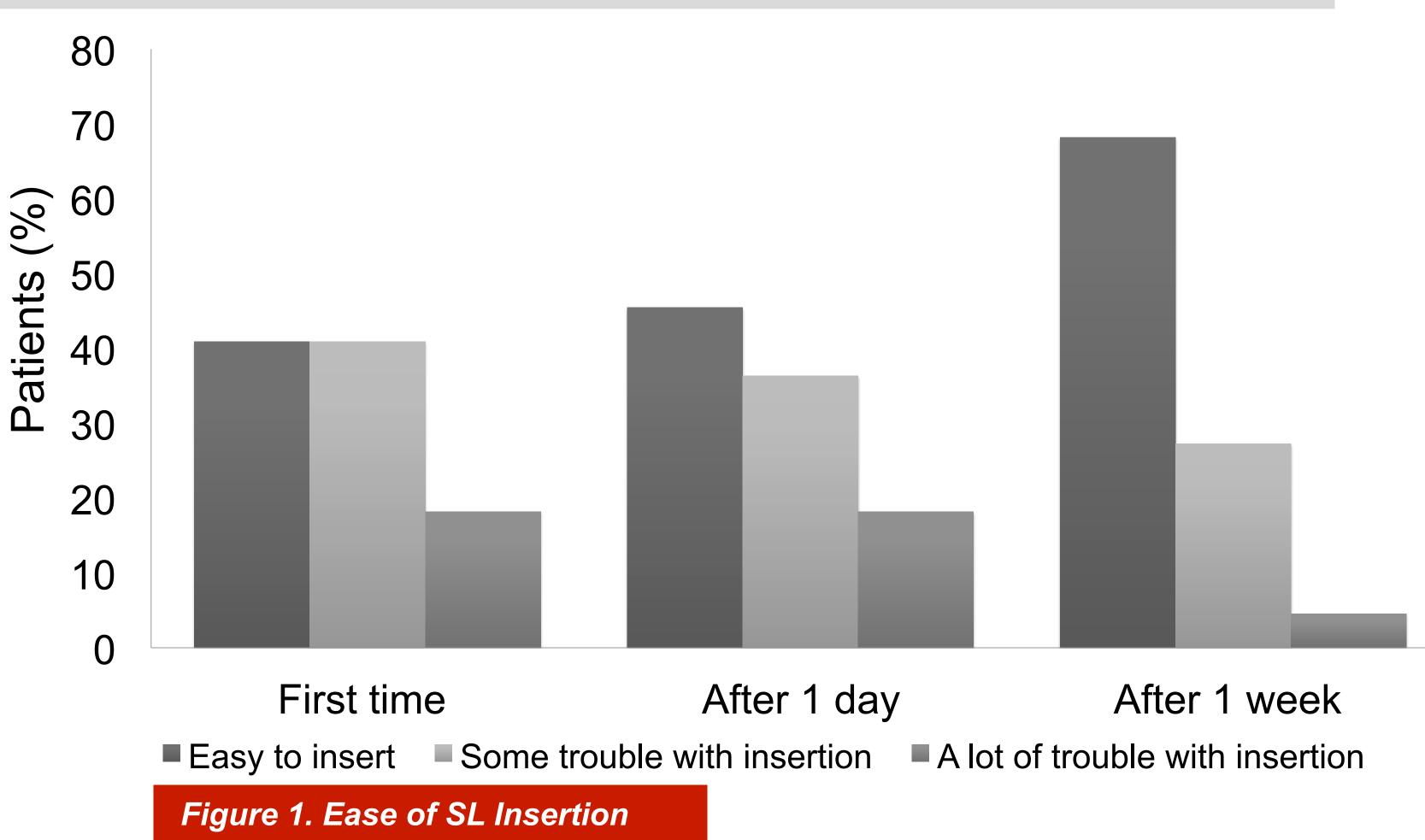
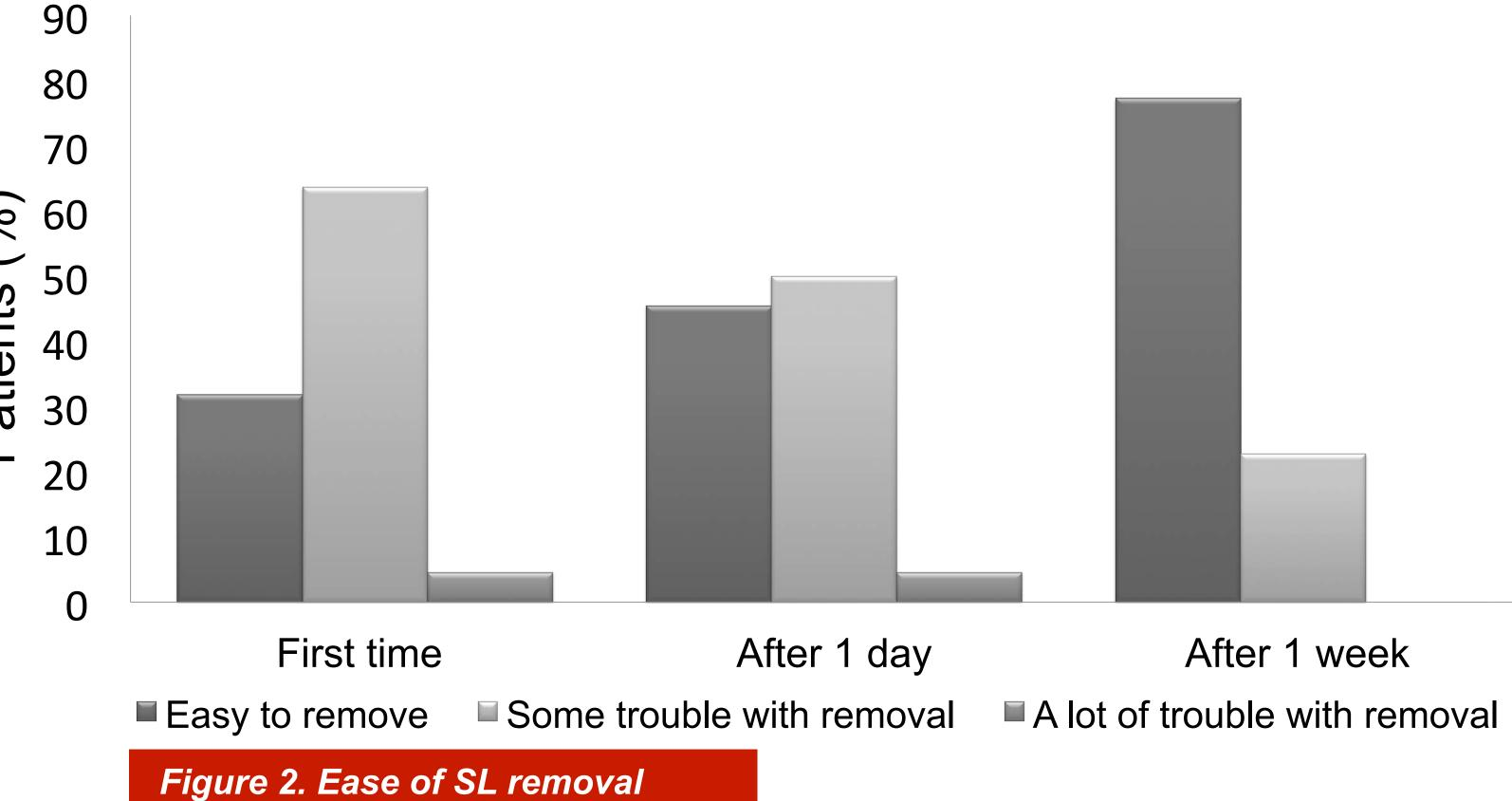


Figure 4. Preferred Method to Insert SL

Table 3. Patients' Experience down to Use SL	with Learning
Number of Visits Required to Learn How to Use SL	
One	63.6%
Two	27.3%
Three	4.6%
Four	4.6%
Ease of Learning How To Use SL	
Easy to Learn	68.2%
Some Trouble	31.8%
A Lot of Trouble	0.0%

	Figure 2. Ea
Table 5. Patients' Satisfaction	with SL
Satisfaction with SL	
Very satisfied	72.7%
Satisfied	18.2%
Neither satisfied nor dissatisfied	4.6%
Unsatisfied	4.6%
Very unsatisfied	0.0%
Recommend SL to others	
Very likely	72.7%
Likely	22.7%
Neither likely nor unlikely	4.6%
Unlikely	0.0%
Very unlikely	0.0%





CONCLUSIONS

- Patients overall reported that they learned how to insert and remove their SL within 1 week of lens
- More than half of the patients preferred to use the DMV inserter.
- The majority of patients were able to wear their lenses for at least 8 hours/day.
- Even though 27% had some hesitation to try SL, 90.9% are satisfied with their SL and 95.5% would recommend SL to others.

REFERENCES

- 1 Harthan J, Nau CB, Barr J, et al. Scleral lens prescription and management practices: The SCOPE study. Eye Contact Lens. 2018;44 (Suppl 1):S228-S232.
- 2 Bergmanson JP, Barnett M, Naroo SA. Scleral gas permeable lenses have come of age. Cont Lens Anterior Eye. 2016;39(4):247-248.