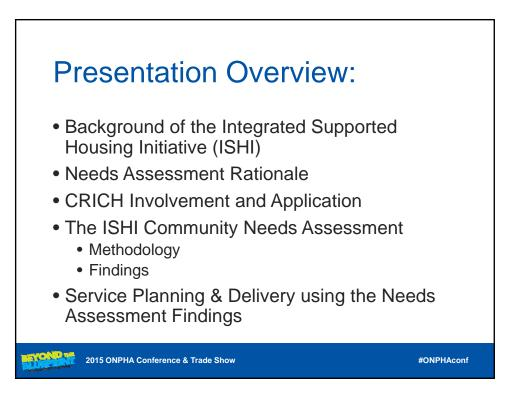
BEYOND THE BLUEPRINT DECEMBER A UNIT OF A

2015 ONPHA Conference & Trade Show


### Session #: 704 Getting the Right Community Services for your Tenants

Helen Cheung (Houselink Community Homes) Gautam Mukherjee (Fred Victor) Flora Matheson (Center for Research on Inner City Health Jessica Petrillo (Houselink Community Homes)

**ONPHA** 











#### **Eviction Prevention +** Mental Health & Addiction Support



**Balcony – before** NOND 14

2015 ONPHA Conference & Trade Show



**Balcony - after** 

#ONPHAconf



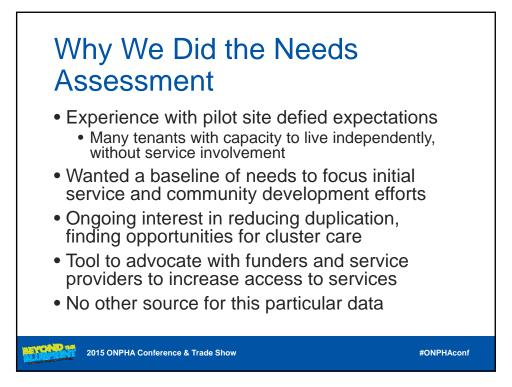
# Black History Month Celebration



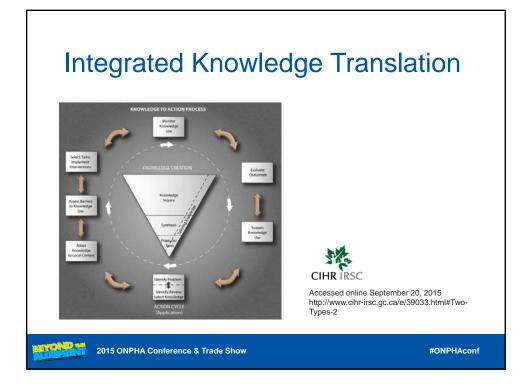


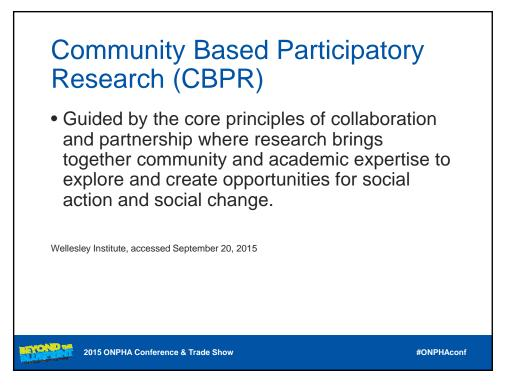


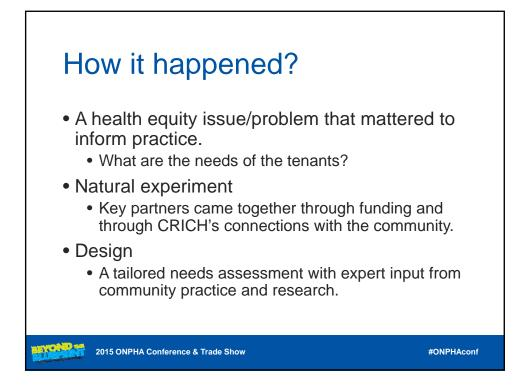


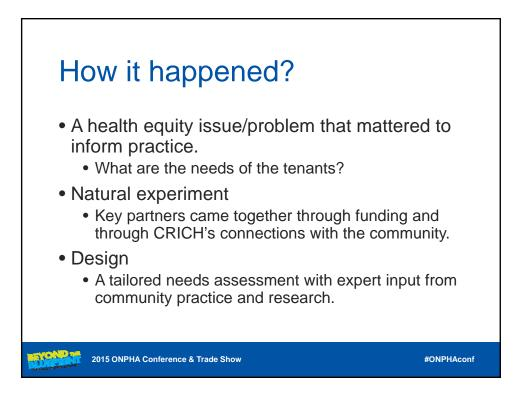




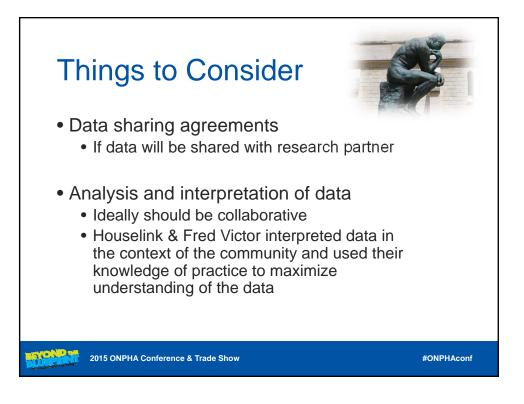




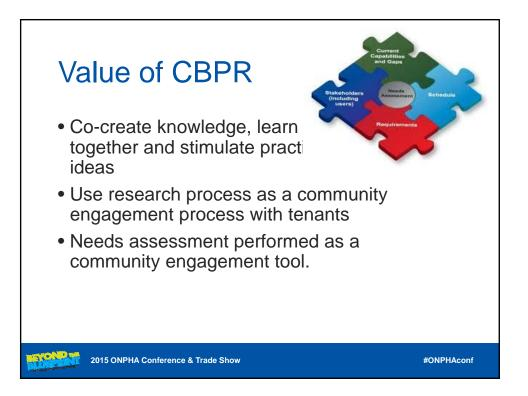


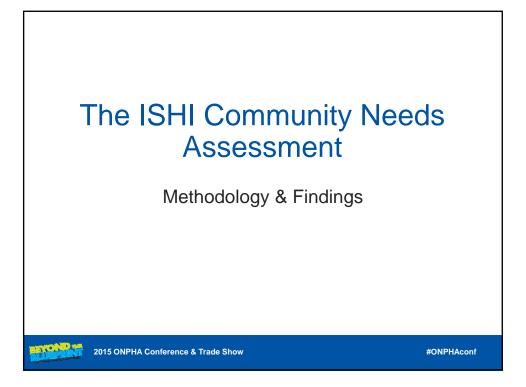


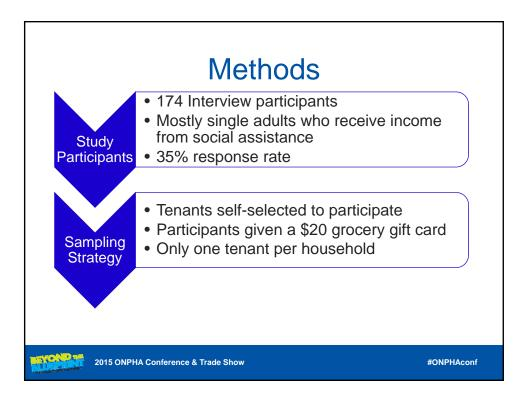


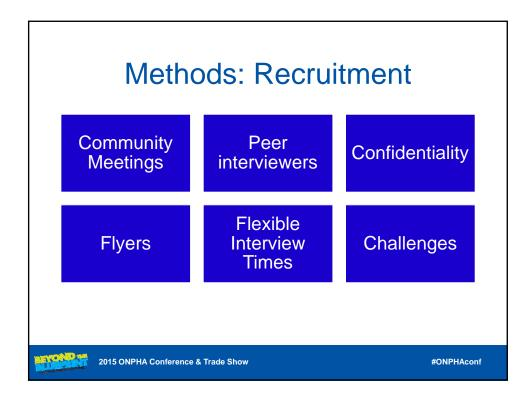


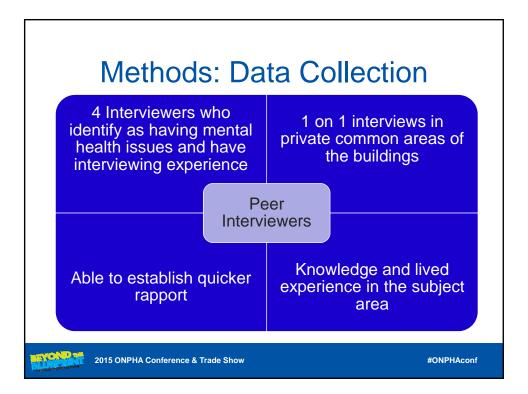


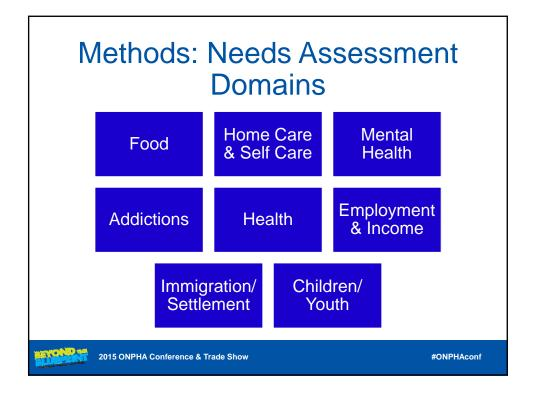


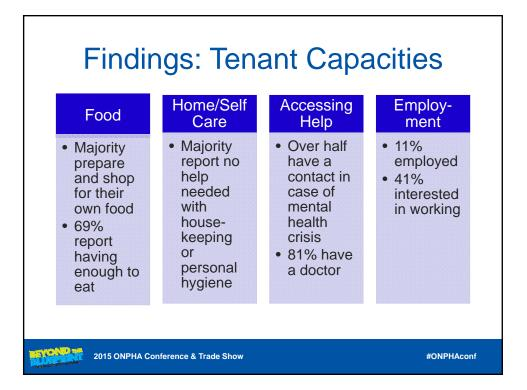












Findings: Service Needs			
Do you need/want support with	Yes	Already Have	No
Food			
Accessing Food	45%	16%	39%
Accessing Meal Programs	27%	22%	52%
Preparing Food	15%	6%	79%
Grocery Shopping	16%	6%	79%
Home Care and Self Care			
Housekeeping	22%	8%	70%
Personal Hygiene	8%	7%	85%

Findings: Service Needs			
Do you need/want support with	Yes	Already Have	Νο
Mental Health			
Mental Health Issues (generally)	22%	22%	56%
Individual Support/Counseling	29%	12%	56%
Support Groups	25%	12%	56%
Therapist/Psychiatrist	22%	19%	60%
Addictions			
Addictions (generally)	16%	15%	68%
Individual Support/Counseling	21%	19%	60%
Non Residential (Community)	18%	12%	70%
2015 ONPHA Conference & Trade Show			#ONPHAcoi

Findings: Service Needs			
Do you want/need support with	Yes	Already Have	No
Health			
Physical Health Services (generally)	32%	15%	54%
Physical Disability	27%	12%	61%
Diabetes or other Chronic Illness	17%	18%	66%
Dental Care	47%	15%	38%
Eye Health	43%	16%	41%
Employment and Income			
Obtain Employment	34%	4%	62%
Upgrade Education	39%	6%	56%
Accessing Entitlements	34%	48%	18%
2015 ONPHA Conference & Trade Show			#ONPHAce

## Most Needed Services Ranked

Do you need/want support with	# of responses	# Yes	% Yes
Dental Care	165	77	47%
Accessing Food	165	75	45%
Eye Health	164	70	43%
Upgrade Education	160	62	39%
Obtain Employment	160	54	34%
Accessing Income Entitlements	153	52	34%
Physical Health Services (generally)	164	52	32%
Accessing Meal Programs	147	39	27%
Physical Disability	163	45	27%
Mental Health Support Groups	169	42	25%
2015 ONPHA Conference & Trade Show			#ONPHAc



## Multiple Domains of Service Need

Number of Domains	# of Participants	% of Participants
No domains	4	2%
1 domain	14	8%
2 domains	28	16%
3 domains	34	20%
4 domains	39	22%
5 domains	33	19%
6 domains	22	13%
	174	100%

Domains: Mental Health, Health (general), Food, Chronic Health, Self-Help, Addictions

#### Multiple Domains of Service Need: Chronic Health, Mental Health and Addictions

Number of Domains	# of Participants	% of Participants
No domains	15	9%
1 domain	59	34%
2 domains	64	37%
3 domains	36	21%
	174	101%

#ONPHAconf



<section-header><section-header><section-header><section-header><section-header><section-header><section-header><section-header><section-header><section-header><section-header><page-footer><page-footer><page-footer>

