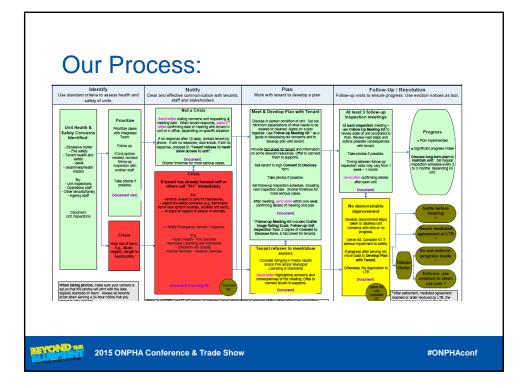


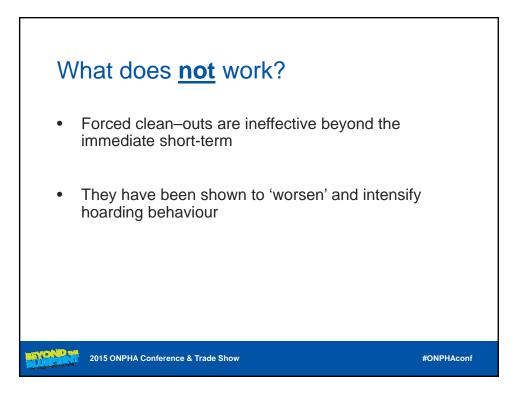


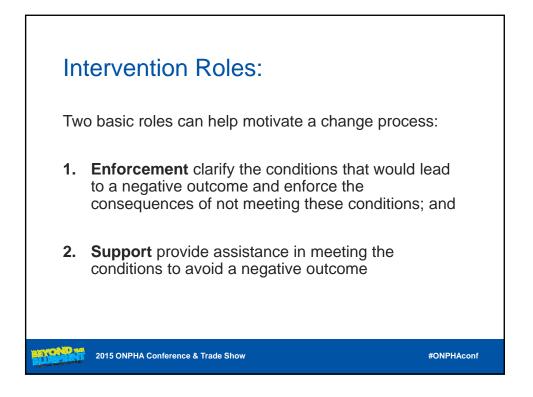


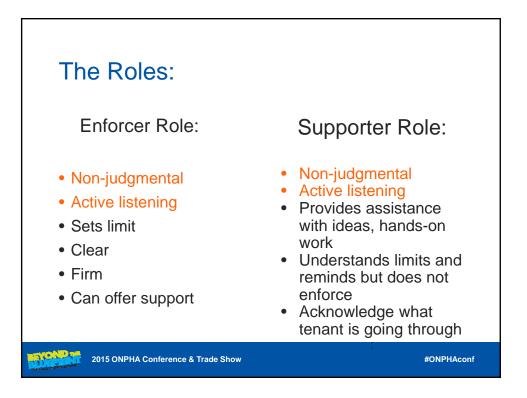
In	spe	ectio	n R	lesi	ults:					
	Unit Number	Pest Infestation	Unit Mould	Unit Clutter	Unit Cleanliness	Balcony Clutter	Human/ani mal waste in unit (not in toilet/kitty litter)	path from	e items	Other fire hazards in unit (e.g. electrical BBQ)
	2	None	None	Major	Fair	N/A	No	No	No	No
	10	Minor	Minor	Major	Poor	N/A	No	Yes	No	No
	8	Major	Minor	Major	Poor	N/A	No	Yes	No	No
	7	Minor	Minor	Major	Poor	N/A	No	Yes	No	No
	421	None	None	Major	Poor	Major	No	No	No	No
	520	None	None	Minor	Poor	Minor	No	Yes	No	No
	411	None	None	Minor	Poor	N/A	No	Yes	No	No
	211	None	None	Major	Poor	N/A	No	Yes	No	No
	111	None	None	Minor	Poor	N/A	No	Yes	No	No
	2015	ONPHA Co	nference	& Trade S	Show					#ONPHAconf















## The Results:

- Stronger internal coordination between the Asset Management and Resident and Community Services Divisions
- Enhanced collaboration with city and other external resources
- Increased effectiveness of interventions
- Improved service levels to Residents

Year	Units with "Major" Pest Infestation	Units with "Major" Level of Clutter	Units Requiring High Priority Follow Up
2012	1216	717	46
2013	1537	749	66
2014	1178	547	46
I			
NOND 1	2015 ONPHA Conference & Tra	#ONPHAc	



